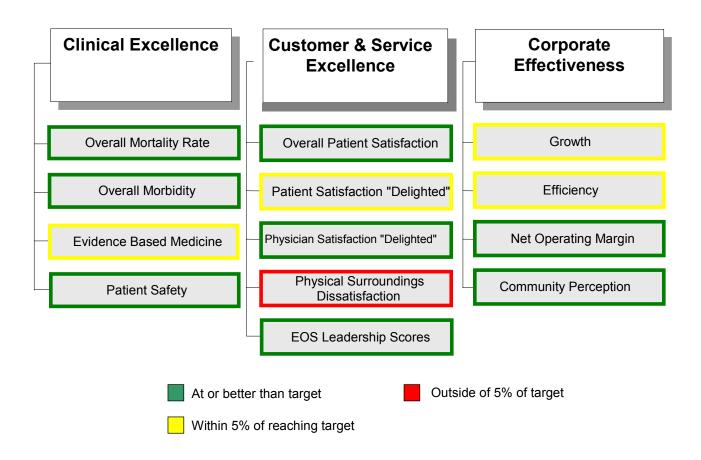
Hospital 2004 Scorecard

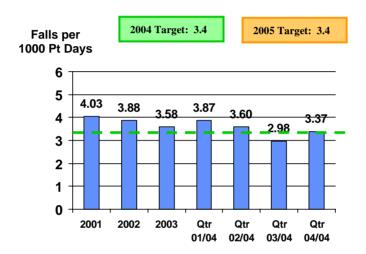


2004 DASHBOARD INDICATORS



Safety - Patient Falls

Patient Falls per 1000 Patient Days By Year (Quarterly Measurement Begins in 2004)



Congestive Heart Failure Discharge Instructions

Percentage of Patients Receiving Comprehensive Discharge Instructions



Safety - OSHA Reportable Incidents

Number of Work Related Incidences per 100 Full Time Equivalent (FTE) Employees*



^{*} Target Derived from Department of Labor Statistics for Hospitals Nationwide

2004 DASHBOARD INDICATORS

PATIENT SATISFACTION

Overall Hospital Inpatient Rating

Average Mean Score Based on "Overall Inpatient Facility Score"



EMPLOYEE ATTRITION

Attrition

Percent of Staff Attrition for All IHS Affiliates (Excludes Inter-Affiliate Transfers and Graduates of Educational Programs) National Average 2003*



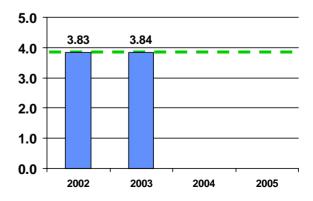
* Target Derived from VHA, Inc. National Average

JOB SATISFACTION

Employee Satisfaction

Average Score from Annual Survey Question "Overall, I am satisfied with my job"

2004 Target: 3.86 2005 Target:



2004 DASHBOARD INDICATORS

FINANCE

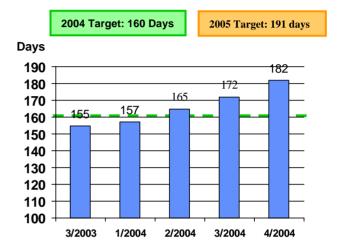
Operating Margin

Percent of Operating Revenues Minus Operating Expenses



Days Cash on Hand

Number of Days Cash Based on Adjusted Expenses (excluding Depreciation) Per Day

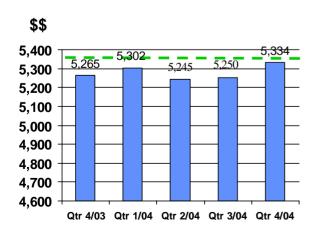


Cost Per Case

Average Cost per Case Based on Total Diagnostic Related Groups (DRGs)



2005 Target: \$5,530



Charity Care and Provision for Uncollectibles

The Amount of Care Provided for Which Affiliates
Receive No Payment



